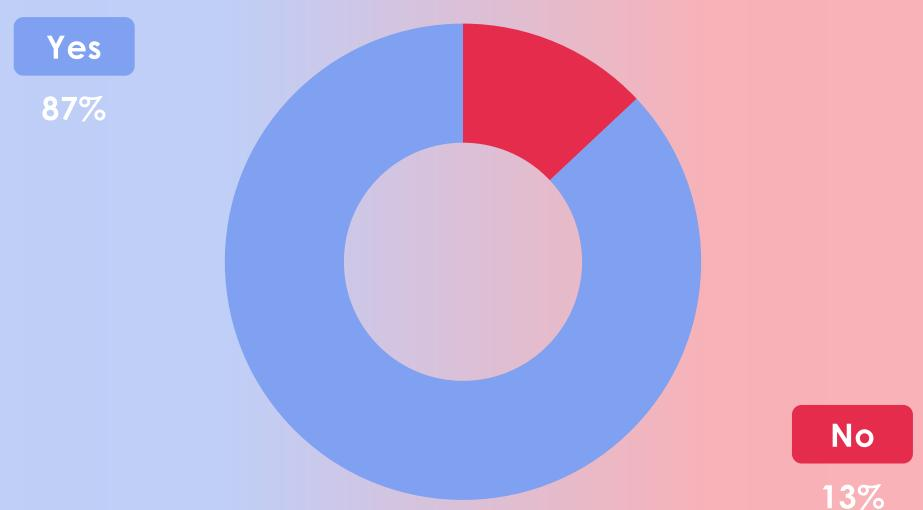
Primary 5-7 Lesson







Your latest results: "Would you like more wildlife in your towns and cities?"



52,658 children & young people voted this week! Were you one of them?

Your latest results: "Would you like more wildlife in your towns and cities?"



Click to hear from Earth Cubs, who have made a special video all about your VoteTopic results! Which of their ideas could you do at your school?

Your views on "Would you like more wildlife in your towns and cities?" were also heard by:











Let's Go Zero

Eco-Schools

Scottish Wildlife Trust

Earth Cubs

World Economic Forum



Be informed.



Be curious.



Be heard.

Want to share your views with us? Share your votes and comments by logging into your VotesforSchools account. You can also get in touch at primary@votesforschools.com

Today's VoteTopic:

Do you know how to keep your information safe?

UNCRC Article 8:
Right to an identity

UN SDG 16: Peace, justice & strong institutions VfS Key Theme 7: Crime, justice & extremism

Getting personal



Pair activity (2-3 mins)

Talk to your partner and find out as much as you can about them using these ideas to help. Swap after one minute.















Getting personal







You have just shared personal information with your partner.

Personal information:
Any facts that are about you.







Recently, lots of people have had their **money** stolen on the internet.

Some people have been tricked into giving their money away.

Why are we talking about this?



Some people online use the internet to steal money or pretend to be other people.

They are called **cyber criminals**.

Cyber criminal:Someone who uses the

internet to break the law.



Why are we talking about this?



criminals find people's passwords which helps them to steal money from people's bank accounts.

So, for this week's
VoteTopic we're
going to be deciding
whether you know
how to keep your
information safe.







Cyber detectives



Cyber criminals can find out your **personal information** from things that you **post online**.

Whole class activity (4-6 mins)
On the next few slides, you will see some examples of people sharing information online.
Using your detective skills, work out which personal information they have shared and show your answer using one or two fingers.



Cyber detectives



What has Max shared?



His address



His birthday

Max has shared his **full address**. Remember, not everyone on the internet is who they say they are.

```
HB21
                  jungle
      Have you bee. great.
 aying on here long.
ou: About 7 months. Y
castle looks cool! How
did you do the turrets?
HB21: I could show you if
you like? Where do you
live?
You: Thanks! 12 Oak
Street.
HB21: Cool, in Tipford?
ou: Yep!
 HL
 You:
```



A QUIZ A

Find out which pup you are!

1. When is your birthday?

23rd April 2019

What is your favourity

3. Do you like eating lots?

What has Selina shared?



Her eye colour



Her birthday

Some quizzes on the internet try to trick you into sharing your personal information.

Cyber detectives



What has Lily shared?

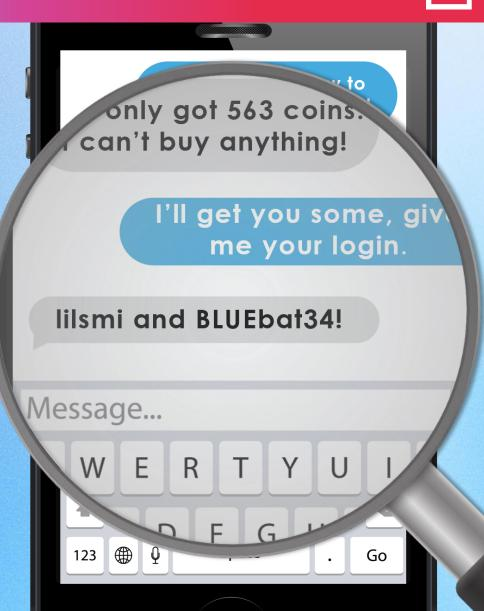


Her whole name



Her password

Sometimes cyber criminals pretend to be someone you know online to find out your personal information.



Cyber detectives





What has Lewis shared?



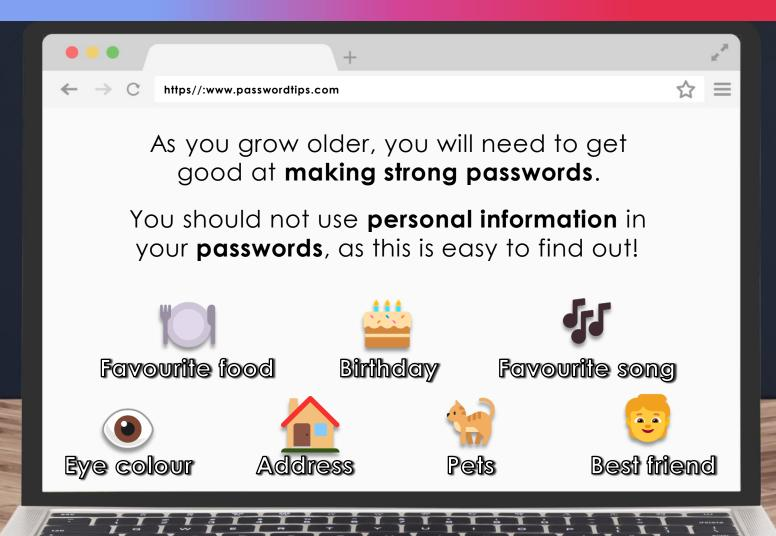
His full name



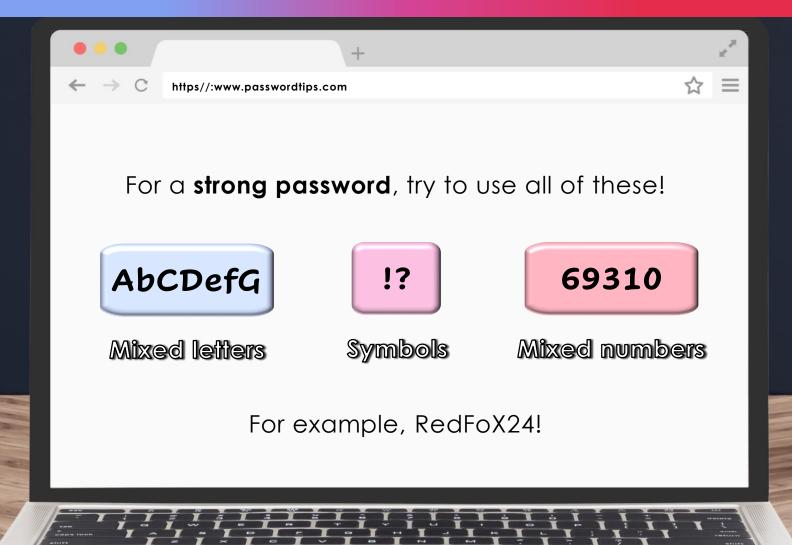
His address

Both!
Lewis's username is his
full name, and he has
shared that he is at a
park near his house.

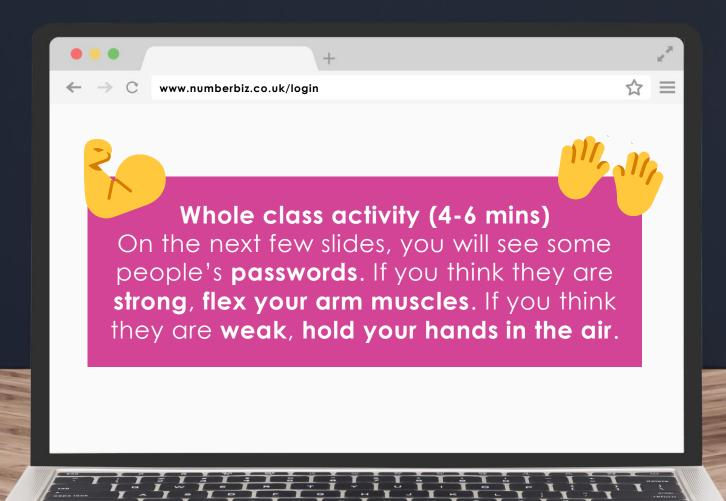




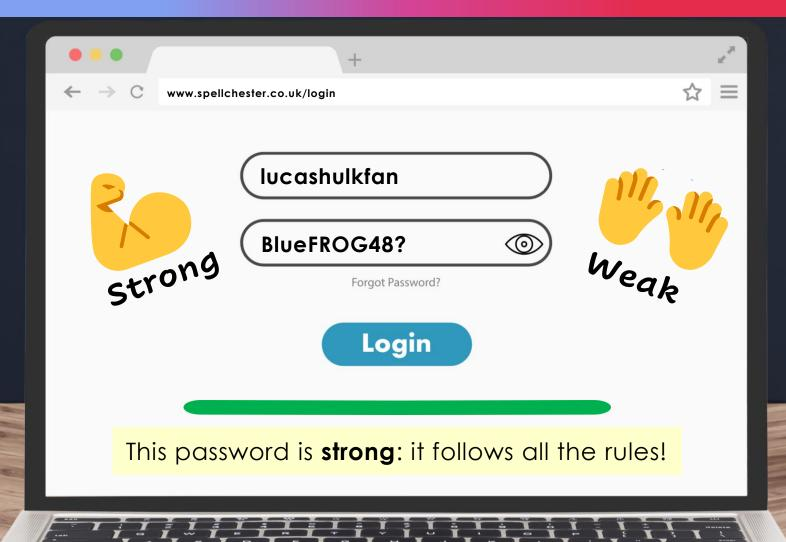




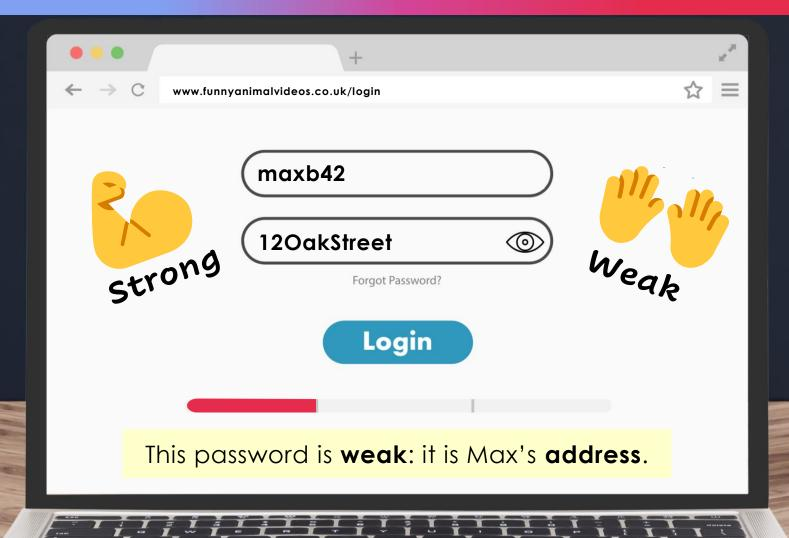




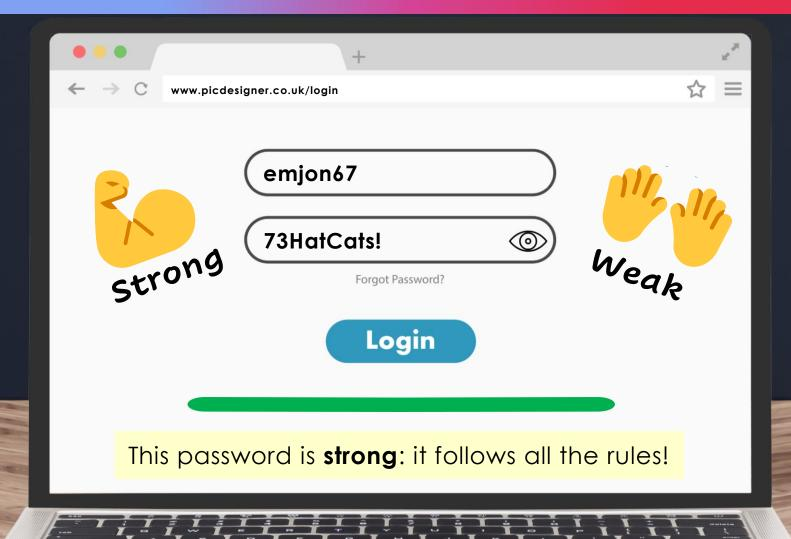




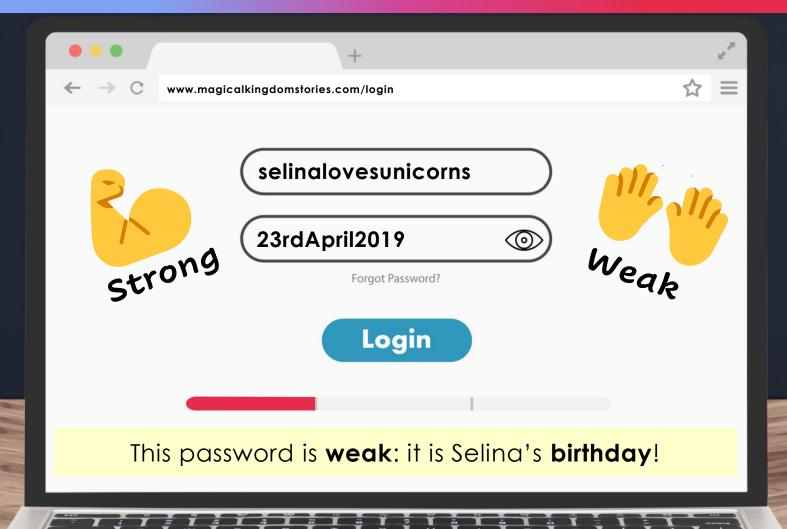




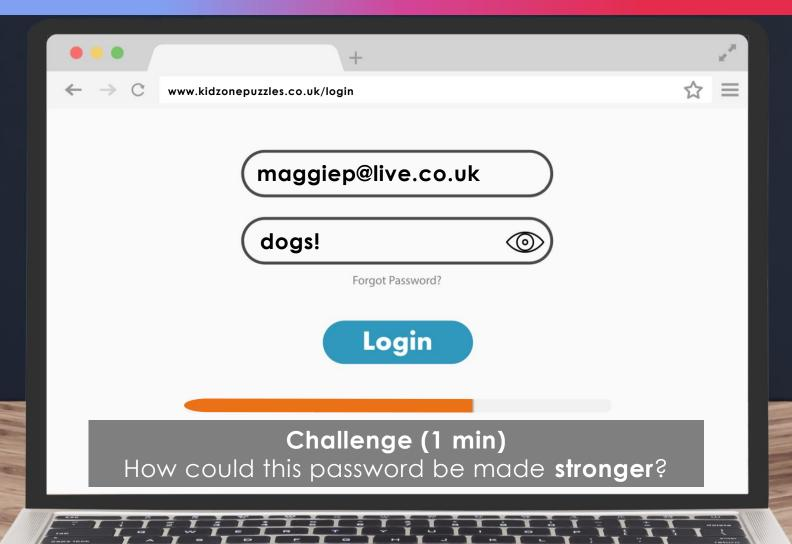




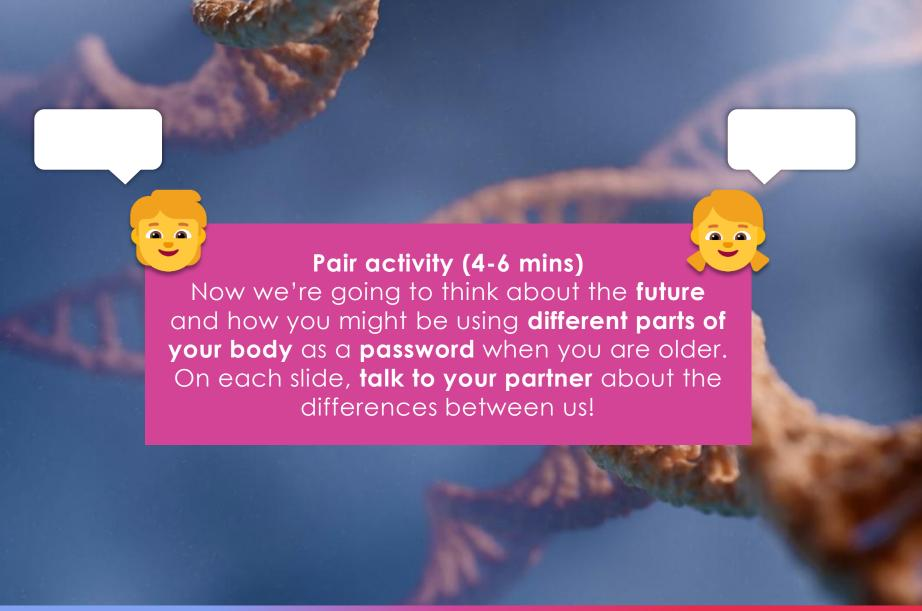
















This is a **fingerprint**. Did you know that every human fingerprint is different?

This means that people can use their fingerprints instead of a password to log into their accounts.

People cannot steal your fingerprints!

Look at your fingerprints with your partner to see how they are different.



We don't just have different eye colours.

Every eye has unique patterns in it as well!

Unique:

When there is only one of something.

Look at your partner's eyes to see the patterns in the centre.









Now it's time to think about whether YOU know how to keep your information safe.

Think about...

Sharing personal information



Meeting people online




Keeping passwords safe

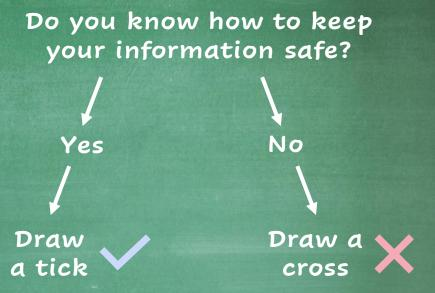


Individual activity (3-4 mins)

On the next page, you'll be voting yes or no on your VoteTopic question. **Follow the instructions** to create a **pictogram** showing what your class thinks...







Your teacher will draw this pictogram on a whiteboard.
Just follow the instructions to vote and create the pictogram!

Now's your chance to vote on: "Do you know how to keep your information safe?"

Yes

I find it easy to spot when someone is asking me for too much information. I can make a good password and keep it safe from other people.

I understand when I have to be careful about sharing information.

I find it tricky. Some people online just want to make friends!

I find it really hard to make good passwords that I can remember.

I don't know when it is dangerous to share your information.

No

We will be sharing your thoughts on this topic with the Metropolitan Police, Nominet, Safer Internet Centre, Lloyds Bank and GCHQ.

Log in to your VotesforSchools account to submit your vote and leave a comment.